

TABLE OF CONTENTS

tenant procedures / standards / prohibited signs 1A

TENANT PROCEDURES / STANDARDS / PROHIBITEI	D SIGNS IA	
Retail Tenant Signs Type A:	Parking Entrance Signs Type F:	Retail Tenant Window Graphics:
general requirements 2A	requirements 7A	requirements 9A
required specifications $2B$	specifications 7B	LOCATIONS 9B
typical location $2c$	location f1 $7C$	Retail Tenant Address & Business Hours:
details & effects 20	location f2 70	requirements & locations 10A
Office Tenant Signs Type B:	details 7E	
general requirements 3A	Pylon Signs Type G:	Project Site Plan: SIGN LOCATIONS 11A
required specifications 3B	GENERAL REQUIREMENTS 8A	
LOCATION B1 30	REQUIRED SPECIFICATIONS 88	
LOCATION B2 30	SIGN SECTIONS / DETAILS	
office tenant sign types b & c details $3E$	letter section / detail 80	
Office Tenant Signs Type C: GENERAL REQUIREMENTS 4A	Property Owner / Developer:	
//n	OPP	DAN LLC
ЛО	9034 SUNS	ET BLVD.
c1 & c2 locations $4c$	WEST HOLLYWOOD,	CA 90069
Office Tenant Sign Type D:	P: 310 247-0900 / F: 310	247.1525
general requirements 5A	CONTACT:	TOM LAO

Building I.D. Sign Type E:

GENERAL REQUIREMENTS
REQUIRED SPECIFICATIONS
LOCATION
DETAILS

REQUIRED SPECIFICATIONS

LOCATION

DETAILS

Architect:

CALIFORNIA DEVELOPMENT & DESIGN

11040 SANTA MONICA BLVD., SUITE 430

LOS ANGELES, CA 90025

P: 310.430.5565 / F: 310.427.7446

CONTACT: BABAK BARDI CHAHARMAHALI

E: TOM@CHARLES-COMPANY.COM

E: CALDDINC@AOL.COM

Designer / Sign Contractor:

LANDMARK SIGNS, INC.

2456 N. GLASSELL ST., SUITE A

ORANGE, CA 92865

P: 714.637.9900

CONTACT: JOHN MYRES

JOHNM@LANDMARKSIGNSINC.COM

TENANT PROCEDURES & REQUIREMENTS

- 1. Prior to commencement of any sign work or obtaining permits, Tenant shall submit to the Property Owner 3 copies of detailed shop drawings (11" x 17" format only) prepared by the Tenant's licensed sign contractor to include the following:
 - **A.** An accurately scaled full-color elevation of the Tenant's entire storefront depicting the location of the sign and dimensions indicating the Tenant's leasehold frontage, the overall height of the sign and both the vertical and horizontal distances of the sign from the edges of the sign area or appropriate architectural features.
 - **B.** An accurately scaled full-color drawing of the sign with fully dimensioned features, letters and logos, and complete specifications of all materials, colors, finishes, means of illumination and other pertinent details.
 - **C.** An accurately scaled cross section for each individual sign type depicting the means of attachment or ground placement, all materials and electrical parts to be used, electrical specifications, and dimensions or specifications indicating sign and material height and depth.
 - **D.** A sample board may be required with material samples and colors including but not limited to: metals, paint colors and finishes, trims, faces and face decorations and lighting colors.
 - **E.** A sample board may be required with material samples and colors including but not limited to: metals, paint colors and finishes, trims, faces and face decorations and lighting colors.
- **2.** If such designs are rejected by the Property Owner, Tenant must resubmit corrected designs until Property Owner's approval is obtained.
- **3.** Tenant's contractors and their agents must be lawfully licensed and bonded according to the State Contractors License Law and possess a minimum of 2 million dollars general liability insurance. The Property Owner may require the Insurance Certification from the contractor or any of it's agents providing work of services upon the property, prior to sign approval.
- **4.** Tenant shall not install any sign without all required permits from any local authority holding

- jurisdiction over such work. Tenant shall obtain Property Owner's approval prior to making applications for any permits.
- **5.** In the event of any future modifications, revisions or changes to Tenant's signs occurring during the term of the Tenant's lease, Tenant shall resubmit for Property Owner's approval according to the requirements of the original sign submittal process and abide by all of the regulations of this Sign Program.
- **6.** Tenant must not allow building structural or architectural modifications to occur without prior written approval of the Property Owner. Property Owner may require detailed and engineered drawings prior to approval and notwithstanding, all such work must comply with all applicable building and electrical codes.
- 7. Tenant shall be responsible for all costs associated with the manufacture, installation, maintenance and removal of their signs, including but not limited to, permits, engineering, designs, corrections, building modifications necessary for electrical or service access, repairs, cleaning, refinishing, refurbishing, personal or property damage as a result of sign malfunctions, sign removal and disposal resulting from violation of the regulations of this Sign Program, sign removal and repair of building damage after vacancy or loss of lease.
- **8.** Tenant shall be responsible to see that all of the requirements of this Sign Program are met in regards to Tenant's own signs.
- **9.** Within 30 days of vacating premises or loss of lease, Tenant shall completely remove and dispose of all of Tenant's signs and restore the building surfaces to their original condition.
- **10.** Tenant will be responsible for all costs associated with the removal, disposal and repair of building damages at the Property Owner's discretion if any part of these requirements are violated.

MINIMUM STANDARDS

All signs shall be manufactured and installed according to the following minimum standards:

- **A.** Signs shall be in compliance with U. L. Laboratories, the National Electric Code (NEC), the Uniform Building Code (ICBO) and any other Federal, State and Local building codes that are required.
- B. Signs shall bear U. L. labels applied by an U. L.

- Laboratories licensed manufacturer, Manufacturer's labels and Permit Stickers (where required). Manufacturer's labels shall not be visible from parking or the street, or from any normal viewing angle. Permit Stickers shall be applied with minimum visibility so as to only comply with the local authority's minimum placement requirements.
- **C.** All sign companies and their agents shall be lawfully licensed and bonded according to the State Contractor's Board requirements and with any local authorities where licensing is required. All sign companies and their agents shall be insured with a minimum of 2 million dollars general liability insurance.
- **D.** No sign shall be installed without Permits from every appropriate local authority and without required preliminary or final inspections, such inspections having been completed within 90 days of the commencement of the sign installation.
- **E.** All signs shall be manufactured and installed according to the highest sign industry standards, using the best quality materials and utilizing the best processes available at the time the work occurs. The Property Owner shall reserve the right to reject any work that it considers. sub-standard.
- **F.** Where metal is used in fabricating, such metal shall be preferably aluminum, and any hardware use to fasten signs to the building must be stainless steel or zinc coated to prevent rust. Steel fasteners and parts, framework, etc. must be insulated from aluminum, avoiding direct contact in order to eliminate electrolysis.
- **G.** Signs must be fabricated with little or no visibility of seams, welds or fasteners. All exposed seams must be filled flush and finished so as to be an invisible part of their adjacent surfaces. All exposed welds must be ground smooth and finished so as to be an invisible part of their adjacent surfaces. All exposed fasteners such as rivets and screws must be flush, filled and finished so as to be an invisible part of their adjacent surfaces.
- **H.** Signs must use a minium .080" depth of material on any flat, exposed surfaces, and any greater depth as required to eliminate "oil canning", any noticeable warping or visibility of any interior frame attachments.
- I. No exposed angle clips or black iron may be used as installation hardware. Installation parts must be hidden when possible, and when exposed (such as spacers) to any angle of view, must be painted to match the adjacent building surface.
- J. Painted finishes must be smooth and uniformly

covered, without intermittent orange peel, drips or runs and remain free from blistering, peeling, chipping or fading for a minimum of 1-year from the commencement of installation. Enamel paints must be of automotive quality and all painted finishes must be applied using the paint manufacturer's recommended methods, preconditioning and primers.

K. No color hues and finishes prone to early fading may be used. All exposed metals, plastics, vinyls, including printed vinyls and other parts must be painted, finished, applied and / or fabricated in accordance with the original product manufacturer's recommendations in order to maintain a warrantee that must be a minimum of 5-years.

PROHIBITED SIGNS

Any sign of the following type or specifications shall be prohibited:

- 1. Signs advertising any entity, products, events or subjects unrelated to the property upon which said sign is located. This includes but is not limited to Outdoor Advertising, Billboards and Off-Site signs of all types.
- **2.** Signs that constitute a traffic hazard by using symbols, colors, designs or words commonly used on traffic signs and signals in such a manner as to interfere with, mislead or confuse pedestrian or automotive traffic.
- **3.** Signs that flash, make audible sounds, or have animation; or have parts that do so.
- **4.** Signs affixed to vehicles (aside from those used exclusively for delivery) for the purpose of advertising any entity, product, event or subject whether related or unrelated to the property upon which such vehicle is parked. Such vehicles may be towed away at the vehicle owner's expense at the Property Owner's discretion.
- **5.** Temporary signs such as but not limited to banners, flags, pennants or balloons unless specifically allowed by and in accordance with the code of the local authority. Notwithstanding, such signs shall only be permitted with previous written approval by the Property Owner only and are limited to one temporary display per tenant to be displayed for a maximum of 45 day per calendar year.
- **6.** Signs that violate any law or regulation whether Federal, State or Local.
- **7.** Signs in unlawful proximity to power lines and that are attached to or interfere with any public utility.

- **8.** Portable signs, Sandwich Board signs or inflatable displays.
- **9.** Holiday lighting, light bulb strings or the like with the exception of any such decoration that the Property Owner may choose to apply.
- **10.** Signs displaying profanity, obscene images or immoral content as deemed so by the Property Owner
- 11. Signs affixed to any parts of the buildings or premises that are not a normally acceptable location for signs such as but not limited to, stand pipes and drains, roofing or roof equipment, roof or parapet flashing, window frames, awnings and canopies, light standards, poles or sign posts.
- **12.** Signs left abandoned beyond 30 days after tenant's lease expires or tenant vacates property whether or not voluntarily.
- **13.** Signs in unclean condition or in need of repair or maintenance for a period not to exceed 30 days.
- **14.** Window signs including but not limited to neon displays, neon window borders, lighted cabinets, non-illuminated vinyl, printed or painted graphics or lettering, except those as specifically permitted in this Sign Program or as permitted by previous written approval of the Property Owner.
- **15.** Paper, cardboard or foam core signs, decals or stickers, graffiti, or any sign that defaces property. Perpetrators of such signs may be liable to arrest and prosecution.
- **16.** Any sign not previously approved by the Property Owner or in violation of this Sign Program. Any sign in violation of these prohibitions may be removed or repaired at the Property Owner's discretion at the violating lessee's expense.

Retail Tenant Sign A General Requirements

Permitted Sign Type: INDIVIDUAL LETTER BLOCK ACRYLIC DIRECT & HALO

ILLUMINATED LETTERS (SEE PAGES 2B & 2D).

Quantity Allowed: ONE SIGN PER RETAIL TENANT.

Maximum Height: 4'-0".

Maximum Length: 15'-0"

Allowable Area: 1 1/2 SQUARE FEET PER LINEAR FOOT OF LEASEHOLD FRONTAGE AS DETERMINED

BY A CONTINUOUS RIGHT ANGLED LINE PERIMETER ENCLOSING ALL SIGN

Location: CENTERED VERTICALLY & HORIZONTALLY UPON THE SIGN BACKGROUND

CANOPY FACING OVER THE MAIN STOREFRONT ENTRANCE (SEE PAGE 2C).

Permitted Design: ACCORDING TO TENANT'S OWN LOGO DESIGN, FONT &

COLORS WHEN APPROVED BY THE PROPERTY OWNER.

Note: OFFICE TENANT SIGN TYPE B MAY BE ALLOCATED TO A RETAIL

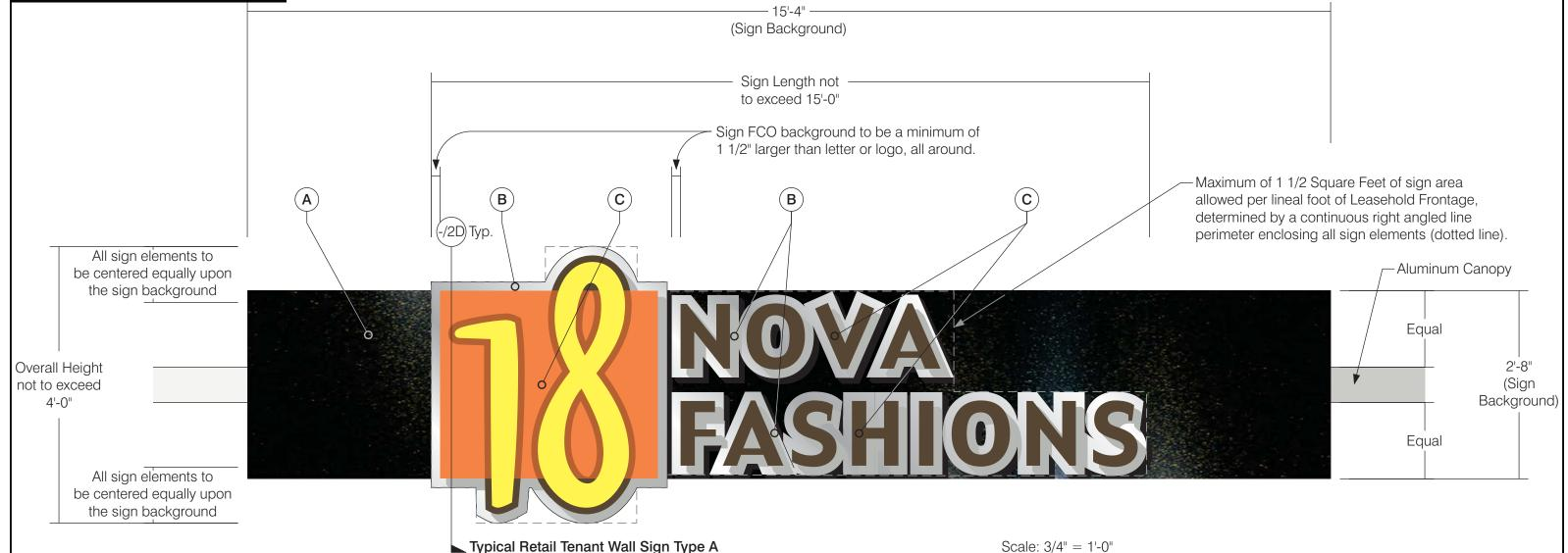
TENANT ACCORDING TO PROPERTY OWNER'S DISCRETION.



2456 N. Glassell St. | This is an original, previously unpublished drawing created | Pr by Landmark Signs, Inc., in conjunction with a project in planning for a specific client. As such, it is protected by Copyright Law Orange, CA 92865 from the date of origin on this page. It is not to be copied, Lic. No. 507915 reproduced or exhibited by any method or through any medium to anyone outside of the client's organization in whole or in part 714.637.9900 without the express written authorization of Landmark Signs, Inc. Violators of these conditions may be prosecuted by Landmark Signs, landmarksignsinc.com Inc. and held liable for any damages that result from those actions.

Project	Broadway / Thomas Plaza R1	
Address	3303-3327 N. Broadway St. R2	
City, State, Zip	Los Angeles, CA R3	
Design	16.045 R4	
Date	12.16.2016 R5	
Scale	Noted R6	
Page	1 of 1 R7	

Retail Tenant Sign A Required Specifications



Color & Material Schedule

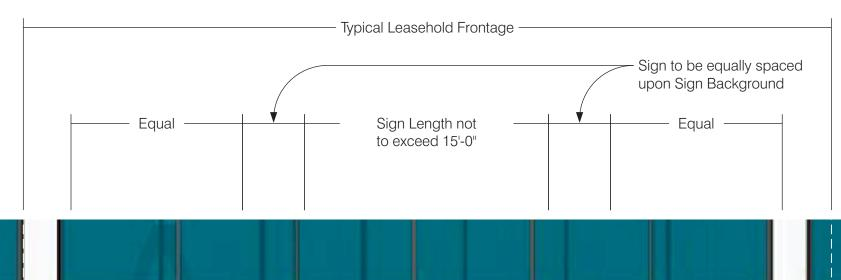
- A. Sign background fabricated from 1 1/2" x 1 1/2" aluminum square tube with .125 aluminum cover and face finished with Black Metallic Valspar Fluropon.
- **B.** 1/2" thick water jet cut FCO brushed aluminum logo / letter backs.
- C. 30mm Letter Block Acrylic with inserted white LED's, 3M (or equivalent) translucent applied vinyl on the face and edges painted with opaque Matthews Acrylic Polyurethane to match the adjacent letter or logo face color.



2456 N. Glassell St. | This is an original, previously unpublished drawing created | F by Landmark Signs, Inc., in conjunction with a project in planning Suite A for a specific client. As such, it is protected by Copyright Law Orange, CA 92865 from the date of origin on this page. It is not to be copied, Lic. No. 507915 reproduced or exhibited by any method or through any medium to anyone outside of the client's organization in whole or in part 714.637.9900 without the express written authorization of Landmark Signs, Inc. Violators of these conditions may be prosecuted by Landmark Signs, landmarksignsinc.com Inc. and held liable for any damages that result from those actions.

Project	Broadway / Thomas Plaza R1	
Address	3303-3327 N. Broadway St. R2	
City, State, Zip	Los Angeles, CA R3	
Design	16.045 R4	
Date	12.16.2016 R5	
Scale	Noted R6_	
Page	1 of 1 R7	





4'-0" Maximum Height



Typical Retail Tenant Elevation

Scale: 1/4" = 1'-0"



Landmark Signs

INCORPORATED

When Quality Matters.

2456 N. Glassell St.
Suite A
Orange, CA 92865
Lic. No. 507915
714.637.9900

This is an original, previously unpublished drawing created by Landmark Signs, Inc., in conjunction with a project in planning for a specific client. As such, it is protected by Copyright Law from the date of origin on this page. It is not to be copied, reproduced or exhibited by any method or through any medium to anyone outside of the client's organization in whole or in part without the express written authorization of Landmark Signs, Inc. Violators of these conditions may be prosecuted by Landmark Signs. Violators of these conditions may be prosecuted by Landmark Signs, landmarksignsinc.com Inc. and held liable for any damages that result from those actions.

Project	Broadway / Thomas Plaza R1	
Address	3303-3327 N. Broadway St. R2	
City, State, Zip	Los Angeles, CA R3	
Design	16.045 R4	
Date	12.16.2016 R5	
Scale	Noted R6_	
Page	1 of 1 R7	
_		

Equal

Equal

Retail Tenant Sign A Details & Effects

-Letter backs are illuminated with white LED halo lighting effect.

Sign background with 1 1/2" x .125aluminum frame all around & vertical members @ 4'-6" O. C., covered with 1/8" aluminum @ top, bottom & back.

2" x 4" x 1/4" plate welded to squaretube brace, top & bottom.

2 - 1/4" x 1" stainless steel bolts tapped through canopy member ea. plate.

2 - 1/4" x 4 1/2" stainless steel through bolts ea. sign background vertical member.

> 2 x 6 x 3/16" aluminum canopymembers @ 4'-6" O. C.

3 x 6 x 1/4" aluminum canopycontinuous front member

1" x 1" x .125 aluminum square tube brace @ 4'-6" O. C., top and bottom.

> 2 - 1/4" x 1 1/2" stainless steel through bolts ea. plate.

Letter edge painted with opaque Matthews Acrylic Polyurethane enamel to match letter face.

Metal conduit from letter back to power supply enclosure.

-LED power supply.

Exterior rated disconnect switch.

Watertight electrical conduit with primary wiring from source.

Ground wire to background frame.

1/4" stainless steel stud tapped into FCO background, with 1/2" aluminum spacer & bolted through sign background face, min. 4 ea. letter.

1/8" sign background face.

-1/2" thick brushed aluminum FCO background.

30mm Letter Block Acrylic with inserted LED's and 3M (or equivalent) translucent applied vinyl on the face.

1" deep acrylic block adhered to letter back, fastened to FCO background with flush #10 stainless screws, minimum 4 each letter.

#8 flush stainless steel screws through sign background face, around perimeter & on vertical frame members @ 10" O. C.

Scale: $1 \frac{1}{2}$ " = 1'-0"

Typical Retail Tenant Sign A Section

Typical Retail Tenant Sign A Required Lighting Effects

-Letter and logo faces light out in color

through translucent applied vinyl

Scale: 1/2" = 1'-0"

Notes:

- 1. All structural members to be primed and painted with automotive quality finishes, with the final finish color to be Satin Black.
- 2. Structural components are subject to Sign Contractor supplied Licensed Structural Engineering.
- 3. Primary electrical wiring from source is to be supplied by tenant and / or property owner.

Landmark Signs INCORPORATED

When Quality Matters.

2456 N. Glassell St. | This is an original, previously unpublished drawing created by Landmark Signs, Inc., in conjunction with a project in planning for a specific client. As such, it is protected by Copyright Law Orange, CA 92865 from the date of origin on this page. It is not to be copied, Lic. No. 507915 reproduced or exhibited by any method or through any medium to anyone outside of the client's organization in whole or in part 714.637.9900 without the express written authorization of Landmark Signs, Inc. Violators of these conditions may be prosecuted by Landmark Signs, landmarksignsinc.com Inc. and held liable for any damages that result from those actions.

Project	Broadway / Thomas Plaza R1_	
Address	3303-3327 N. Broadway St. R2	
City, State, Zip	Los Angeles, CA R3	
Design	16.045 R4	
Date	12.16.2016 R5	
Scale	Noted R6_	
Page	1 of 1 R7_	

Office Tenant Sign B **General Requirements**

Permitted Sign Type: INDIVIDUAL LETTER BLOCK ACRYLIC DIRECT & HALO

ILLUMINATED LETTERS (SEE PAGES 3B & 3E).

Quantity Allowed: TWO SIGNS, ONE AT EAST ELEVATION AND ONE

AT WEST ELEVATION (SEE PAGES 3C & 3D).

Maximum Height: 3'-0".

Maximum Length: 16'-0"

Allowable Area: 48 SQUARE FEET AS DETERMINED BY A CONTINUOUS RIGHT

ANGLED LINE PERIMETER ENCLOSING ALL SIGN ELEMENTS.

Location: CENTERED VERTICALLY UPON THE SECOND FLOOR CONCRETE

CANOPY WHERE SHOWN ON PAGES 3C & 3D.

Tenant Allocation: SIGN MAY BE ALLOCATED TO A RETAIL TENANT

ACCORDING TO PROPERTY OWNER'S DISCRETION.

Permitted Design: ACCORDING TO TENANT'S OWN LOGO DESIGN, FONT &

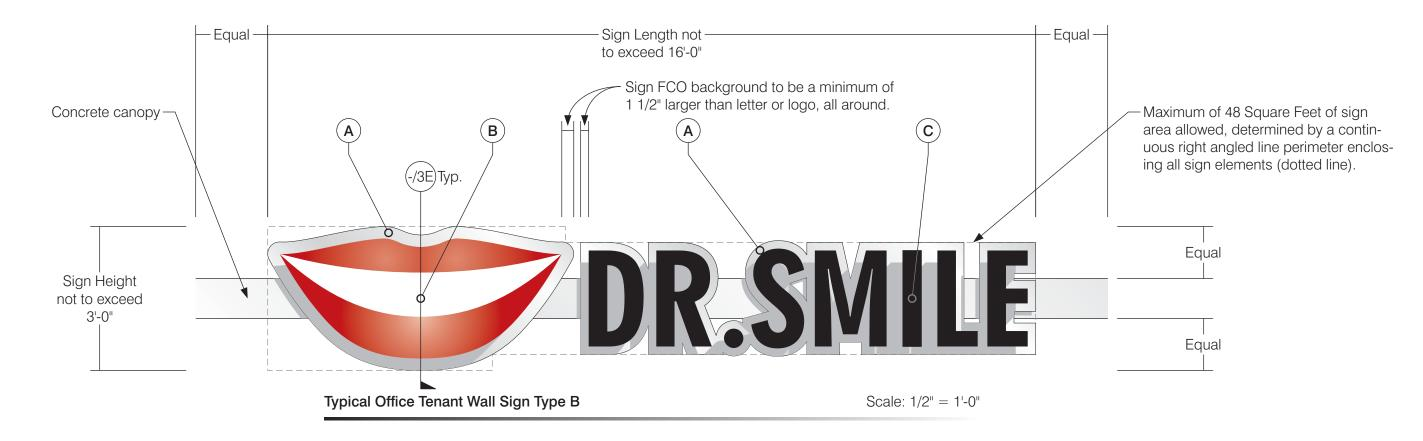
COLORS WHEN APPROVED BY THE PROPERTY OWNER.



2456 N. Glassell St. | This is an original, previously unpublished drawing created | Programme | Progr by Landmark Signs, Inc., in conjunction with a project in planning for a specific client. As such, it is protected by Copyright Law Orange, CA 92865 from the date of origin on this page. It is not to be copied, Lic. No. 507915 reproduced or exhibited by any method or through any medium to anyone outside of the client's organization in whole or in part 714.637.9900 without the express written authorization of Landmark Signs, Inc. Violators of these conditions may be prosecuted by Landmark Signs, landmarksignsinc.com Inc. and held liable for any damages that result from those actions.

Project	Broadway / Thomas Plaza R1	
Address	3303-3327 N. Broadway St. R2	
City, State, Zip	Los Angeles, CA R3_	
Design	16.045 R4	
Date	12.16.2016 R5	
Scale	Noted R6_	
Page	1 of 1 R7	

Office Tenant Sign B **Required Specifications**



Color & Material Schedule

- A. 1/2" thick water jet cut FCO brushed aluminum logo / letter backs.
- B. 30mm Letter Block Acrylic with inserted white LED's, 3M (or equivalent) translucent applied vinyl on the face and edges painted with opaque Matthews Acrylic Polyurethane to match the adjacent letter or logo face color.

Note: Rear structure, raceways & background rear surfaces to be painted with Satin White Matthews Acrylic Polyurethane enamel (see Page 3 E).



2456 N. Glassell St. | This is an original, previously unpublished drawing created by Landmark Signs, Inc., in conjunction with a project in planning Suite A for a specific client. As such, it is protected by Copyright Law Orange, CA 92865 from the date of origin on this page. It is not to be copied, Lic. No. 507915 reproduced or exhibited by any method or through any medium to anyone outside of the client's organization in whole or in part 714.637.9900 without the express written authorization of Landmark Signs, Inc. Violators of these conditions may be prosecuted by Landmark Signs, landmarksignsinc.com Inc. and held liable for any damages that result from those actions.

Project	Broadway / Thomas Plaza R1_	
Address	3303-3327 N. Broadway St. R2	
City, State, Zip	Los Angeles, CA R3_	
Design	16.045 R4	
Date	12.16.2016 R5	
Scale	Noted R6_	
Page	1 of 1 R7	
-		

Office Tenant Sign B Location B1



Equal

Building West Elevation



INCORPORATED


When Quality Matters.

2456 N. Glassell St.
Suite A
Orange, CA 92865
Lic. No. 507915
714.637.9900
landmarksignsinc.com

This is an original, previously unpublished drawing created by Landmark Signs, Inc., in conjunction with a project in planning for a specific client. As such, it is protected by Copyright Law from the date of origin on this page. It is not to be copied, reproduced or exhibited by any method or through any medium to anyone outside of the client's organization in whole or in part without the express written authorization of Landmark Signs, Inc. Violators of these conditions may be prosecuted by Landmark Signs, Inc. and held liable for any damages that result from those actions.

Project	Broadway / Thomas Plaza R1	
Address	3303-3327 N. Broadway St. R2	
City, State, Zip	Los Angeles, CA R3	
Design	16.045 R4	
Date	12.16.2016 R5	
Scale	Noted R6_	
Page	1 of 1 R7	
-		

Equal



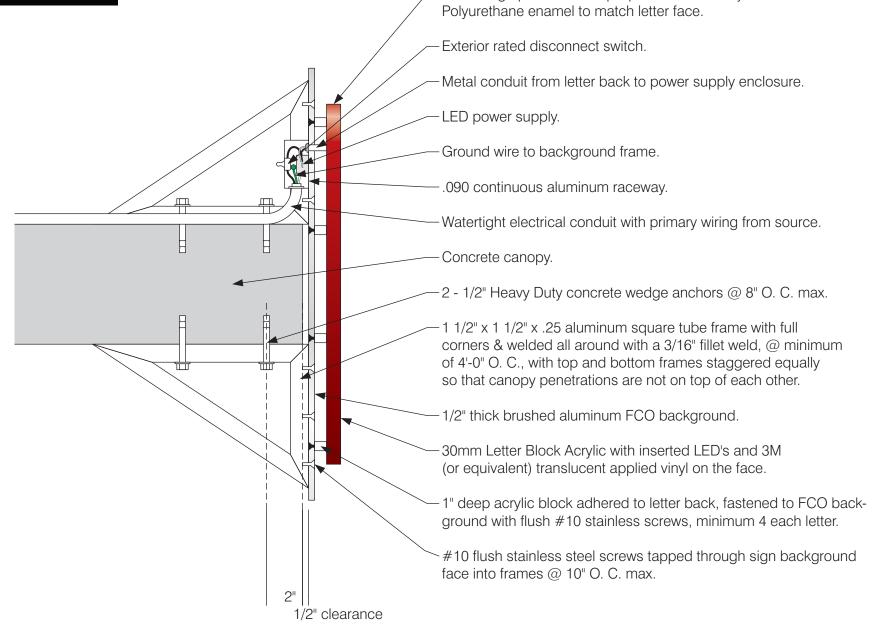


When Quality Matters.

2456 N. Glassell St. This is an original, previously unpublished drawing created by Landmark Signs, Inc., in conjunction with a project in planning for a specific client. As such, it is protected by Copyright Law Orange, CA 92865 from the date of origin on this page. It is not to be copied, Lic. No. 507915 reproduced or exhibited by any method or through any medium to anyone outside of the client's organization in whole or in part without the express written authorization of Landmark Signs, Inc. Violators of these conditions may be prosecuted by Landmark Signs, landmarksignsinc.com Inc. and held liable for any damages that result from those actions.

Project	Broadway / Thomas Plaza R1_	
Address	3303-3327 N. Broadway St. R2	
City, State, Zip	Los Angeles, CA R3	
Design	16.045 R4	
Date	12.16.2016 R5	
Scale	Noted R6	
Page	1 of 1 R7	
_		

Office Tenant Sign Types B & C Details



Notes:

- 1. All structural members to be primed and painted with automotive quality finishes, with the final finish color to be Satin White.
- 2. Structural components are subject to Sign Contractor supplied Licensed Structural Engineering.
- 3. Primary electrical wiring from source is to be supplied by tenant and / or property owner.

Typical Office Tenant Sign Types B & C Section

Scale: $1 \frac{1}{2}$ " = 1'-0"



INCORPORATED

When Quality Matters.

2456 N. Glassell St. | This is an original, previously unpublished drawing created | Pr by Landmark Signs, Inc., in conjunction with a project in planning for a specific client. As such, it is protected by Copyright Law Orange, CA 92865 from the date of origin on this page. It is not to be copied, Lic. No. 507915 reproduced or exhibited by any method or through any medium to anyone outside of the client's organization in whole or in part 714.637.9900 without the express written authorization of Landmark Signs, Inc. Violators of these conditions may be prosecuted by Landmark Signs, landmarksignsinc.com Inc. and held liable for any damages that result from those actions.

Letter edge painted with opaque Matthews Acrylic

Project	Broadway / Thomas Plaza R1_	
Address	3303-3327 N. Broadway St. R2	
City, State, Zip	Los Angeles, CA R3_	
Design	16.045 R4	
Date	12.16.2016 R5	
Scale	Noted R6_	
Page	1 of 1 R7	
_		

Office Tenant Sign Type C **General Requirements**

Permitted Sign Type: INDIVIDUAL LETTER BLOCK ACRYLIC DIRECT & HALO

ILLUMINATED LETTERS (SEE PAGES 4B & 3E).

Quantity Allowed: TWO SIGNS, ONE EACH AT THE RIGHT & LEFT FRONT ELEVATION (SEE PAGE 4C).

Maximum Height: 3'-0".

Maximum Length: 45'-0"

Allowable Area: 135 SQUARE FEET AS DETERMINED BY A CONTINUOUS RIGHT

ANGLED LINE PERIMETER ENCLOSING ALL SIGN ELEMENTS.

Location: CENTERED VERTICALLY UPON THE SECOND FLOOR CONCRETE

CANOPY WHERE SHOWN ON PAGE 4C).

Tenant Allocation: ACCORDING TO PROPERTY OWNER'S DISCRETION.

Permitted Design: ACCORDING TO TENANT'S OWN LOGO DESIGN, FONT &


COLORS WHEN APPROVED BY THE PROPERTY OWNER.



2456 N. Glassell St. | This is an original, previously unpublished drawing created | Programme | Progr by Landmark Signs, Inc., in conjunction with a project in planning for a specific client. As such, it is protected by Copyright Law Orange, CA 92865 from the date of origin on this page. It is not to be copied, Lic. No. 507915 reproduced or exhibited by any method or through any medium to anyone outside of the client's organization in whole or in part 714.637.9900 without the express written authorization of Landmark Signs, Inc. Violators of these conditions may be prosecuted by Landmark Signs, landmarksignsinc.com Inc. and held liable for any damages that result from those actions.

Project	Broadway / Thomas Plaza R1	
Address	3303-3327 N. Broadway St. R2	
City, State, Zip	Los Angeles, CA R3	
Design	16.045 R4	
Date	12.16.2016 R5	
Scale	Noted R6	
Page	1 of 1 R7	

Office Tenant Sign Type C **Required Specifications**



Color & Material Schedule

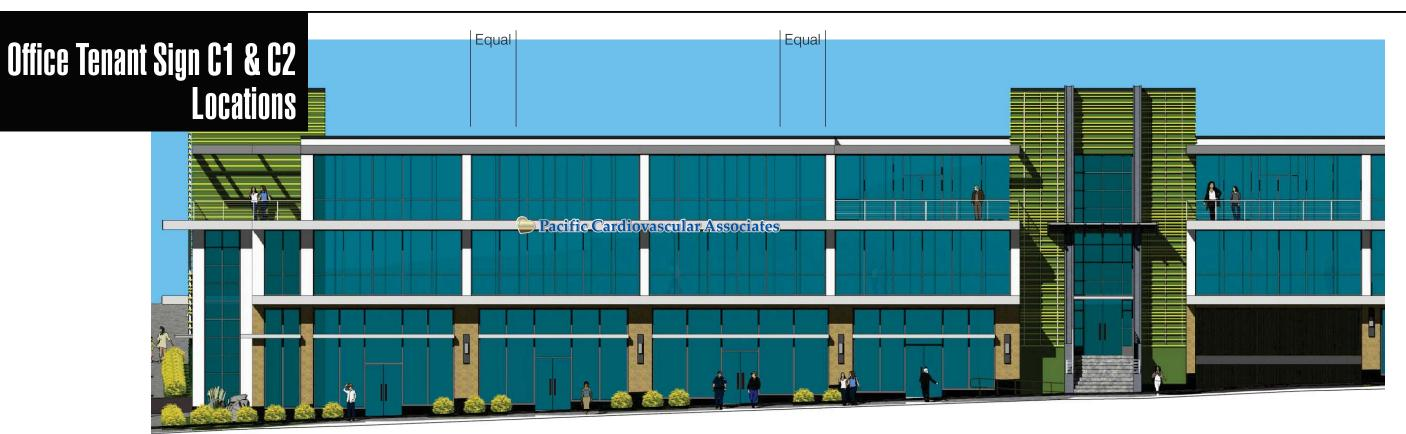
- A. 1/2" thick water jet cut FCO brushed aluminum logo / letter backs.
- B. 30mm Letter Block Acrylic with inserted white LED's, 3M (or equivalent) translucent applied vinyl on the face and edges painted with opaque Matthews Acrylic Polyurethane to match the adjacent letter or logo face color.

Note: Rear structure, raceways & background rear surfaces to be painted with Satin White Matthews Acrylic Polyurethane enamel (see Page 3 E).



2456 N. Glassell St. | This is an original, previously unpublished drawing created | Pr by Landmark Signs, Inc., in conjunction with a project in planning for a specific client. As such, it is protected by Copyright Law Orange, CA 92865 from the date of origin on this page. It is not to be copied, Lic. No. 507915 reproduced or exhibited by any method or through any medium to anyone outside of the client's organization in whole or in part 714.637.9900 without the express written authorization of Landmark Signs, Inc. Violators of these conditions may be prosecuted by Landmark Signs, landmarksignsinc.com Inc. and held liable for any damages that result from those actions.

Project	Broadway / Thomas Plaza R1_	
Address	3303-3327 N. Broadway St. R2	
City, State, Zip	Los Angeles, CA R3	
Design	16.045 R4	
Date	12.16.2016 R5	
Scale	Noted R6	
Page	1 of 1 R7	
_		



Building Left Front Elevation - Sign Location C1

Scale: 1/16'' = 1'-0''



Building Right Front Elevation - Sign Location C2

Scale: 1/16" = 1'-0"



Landmark Signs

I N C O R P O R A T E D

When Quality Matters.

2456 N. Glassell St.

Suite A

Orange, CA 92865

This is an original, previously unpublished drawing created by Landmark Signs, Inc., in conjunction with a project in planning for a specific client. As such, it is protected by Copyright Law from the date of origin on this page. It is not to be copied, Lic. No. 507915 reproduced or exhibited by any method or through any medium De 714.637.9900 vithout the express written authorization of Landmark Signs, Inc. Violators of these conditions may be prosecuted by Landmark Signs, landmarksignsinc.com Inc. and held liable for any damages that result from those actions.

Project	Broadway / Thomas Plaza R1	
Address	3303-3327 N. Broadway St. R2	
City, State, Zip	Los Angeles, CA R3	
Design	16.045 R4	
Date	12.16.2016 R5	
Scale	Noted R6	
Page	1 of 1 R7	

Office Tenant Sign D **General Requirements**

Permitted Sign Type: LED INTERNALLY ILLUMINATED CHANNEL CABINET WITH TRANS-

LUCENT POLYCARBONATE FACES (SEE PAGES 5B & 5D).

Quantity Allowed: ONE ON TOWER OVER SOUTH ENTRANCE ELEVATION (SEE PAGE 5C).

Maximum Height: 8'-0".

Maximum Length: 8 ' - 0 "

Allowable Area: 64 SQUARE FEET AS DETERMINED BY A CONTINUOUS RIGHT

ANGLED LINE PERIMETER ENCLOSING ALL SIGN ELEMENTS.

Location: CENTERED VERTICALLY & HORIZONTALLY UPON THE TOWER CENTER

PARAPET FASCIA (SEE PAGE 5C).

Tenant Allocation: ACCORDING TO PROPERTY OWNER'S DISCRETION.

Permitted Design: ACCORDING TO TENANT'S OWN LOGO DESIGN, FONT &


COLORS WHEN APPROVED BY THE PROPERTY OWNER.



2456 N. Glassell St. | This is an original, previously unpublished drawing created | P by Landmark Signs, Inc., in conjunction with a project in planning Suite A for a specific client. As such, it is protected by Copyright Law Orange, CA 92865 from the date of origin on this page. It is not to be copied, Lic. No. 507915 reproduced or exhibited by any method or through any medium to anyone outside of the client's organization in whole or in part 714.637.9900 without the express written authorization of Landmark Signs, Inc. Violators of these conditions may be prosecuted by Landmark Signs, landmarksignsinc.com Inc. and held liable for any damages that result from those actions.

Project	Broadway / Thomas Plaza R1	
Address	3303-3327 N. Broadway St. R2	
City, State, Zip	Los Angeles, CA R3	
Design	16.045 R4	
Date	12.16.2016 R5	
Scale	Noted R6	
Page	1 of 1 R7	

Office Tenant Sign D **Required Specifications**



Maximum of 64 Square Feet of sign area allowed, determined by a continuous right angled line perimeter enclosing all sign elements (dotted line).

Color & Material Schedule

- A. .177 Clear Lexan Polycarbonate face with second surface high-performance digital applied vinyl
- B. Minimum 8" deep .080 aluminum channel cabinet with internal LED illumination, aluminum angle retainers & painted with Matthews acrylic polyurethane enamel to match the adjacent face color (Gold in this case).

Typical Office Tenant Wall Sign Type D

Scale: 1/2'' = 1'-0''



When Quality Matters.

2456 N. Glassell St. | This is an original, previously unpublished drawing created | Pr by Landmark Signs, Inc., in conjunction with a project in planning Suite A for a specific client. As such, it is protected by Copyright Law Orange, CA 92865 from the date of origin on this page. It is not to be copied, Lic. No. 507915 reproduced or exhibited by any method or through any medium to anyone outside of the client's organization in whole or in part | D 714.637.9900 without the express written authorization of Landmark Signs, Inc. Violators of these conditions may be prosecuted by Landmark Signs, landmarksignsinc.com Inc. and held liable for any damages that result from those actions.

Project	Broadway / Thomas Plaza R1	
Address	3303-3327 N. Broadway St. R2	
City, State, Zip	Los Angeles, CA R3	
Design	16.045 R4	
Date	12.16.2016 R5	
Scale	Noted R6	
Page	1 of 1 R7	

Office Tenant Sign D Location



Building Center Front (Tower) Elevation - Sign Location D

Scale: 1/8" = 1'-0"

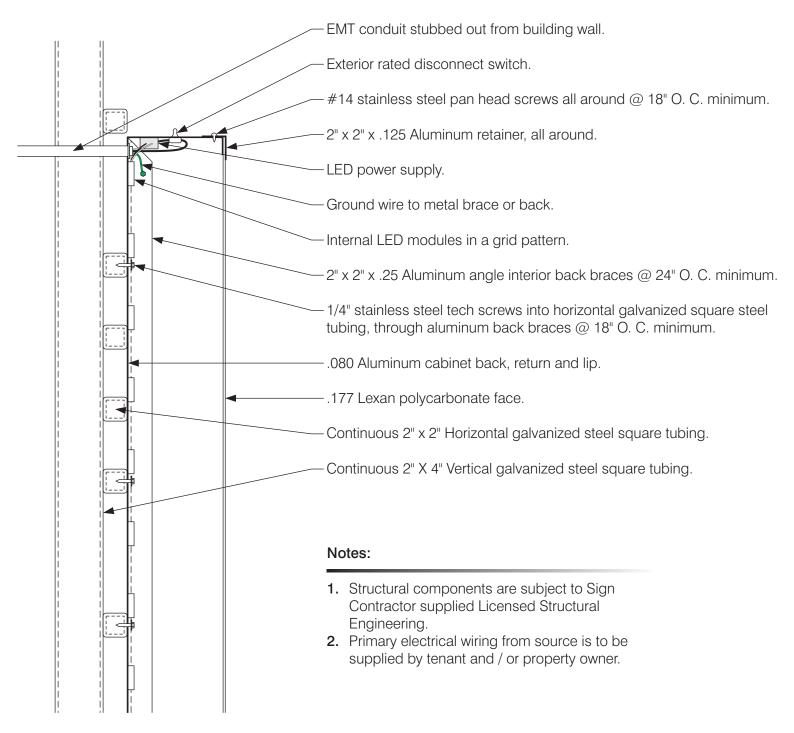


2456 N. Glassell St. Suite A Orange, CA 92865 Lic. No. 507915 T14.637.9900 landmarksignsinc.com

This is an original, previously unpublished drawing created by Landmark Signs, Inc., in conjunction with a project in planning for a specific client. As such, it is protected by Copyright Law from the date of origin on this page. It is not to be copied, reproduced or exhibited by any method or through any medium to anyone outside of the client's organization in whole or in part without the express written authorization of Landmark Signs, Inc. Violators of these conditions may be prosecuted by Landmark Signs, Inc. and held liable for any damages that result from those actions.

roject	Broadway / Thomas Plaza R1	
ddress	3303-3327 N. Broadway St. R2	
ity, State, Zip	Los Angeles, CA R3	
esign	16.045 R4	
ate	12.16.2016 R5	
cale	Noted R6_	
age	1 of 1 R7	

Office Tenant Sign D



Typical Office Tenant Sign D Section

Scale: $1 \frac{1}{2}$ " = 1'-0"



2456 N. Glassell St. | This is an original, previously unpublished drawing created | Pro Suite A by Landmark Signs, Inc., in conjunction with a project in planning for a specific client. As such, it is protected by Copyright Law Orange, CA 92865 from the date of origin on this page. It is not to be copied, Lic. No. 507915 reproduced or exhibited by any method or through any medium De to anyone outside of the client's organization in whole or in part | Da 714.637.9900 without the express written authorization of Landmark Signs, Inc. Violators of these conditions may be prosecuted by Landmark Signs, landmarksignsinc.com Inc. and held liable for any damages that result from those actions.

roject	Broadway / Thomas Plaza R1	
Address	3303-3327 N. Broadway St. R2	
City, State, Zip	Los Angeles, CA R3	
Design	16.045 R4	
Date	12.16.2016 R5	
cale	Noted R6	
age	1 of 1 R7 _	

Building I.D. Type E **General Requirements**

Permitted Sign Type: INDIVIDUAL LETTER BLOCK ACRYLIC DIRECT & HALO

ILLUMINATED LETTERS (SEE PAGES 6B & 6D).

Quantity Allowed: ONE FOR THE BUILDING.

> Height: 4'-10 7/8".

Length: 8'-11 15/16"

Area: 36.7 SQUARE FEET, DETERMINED BY A CONTINUOUS RIGHT

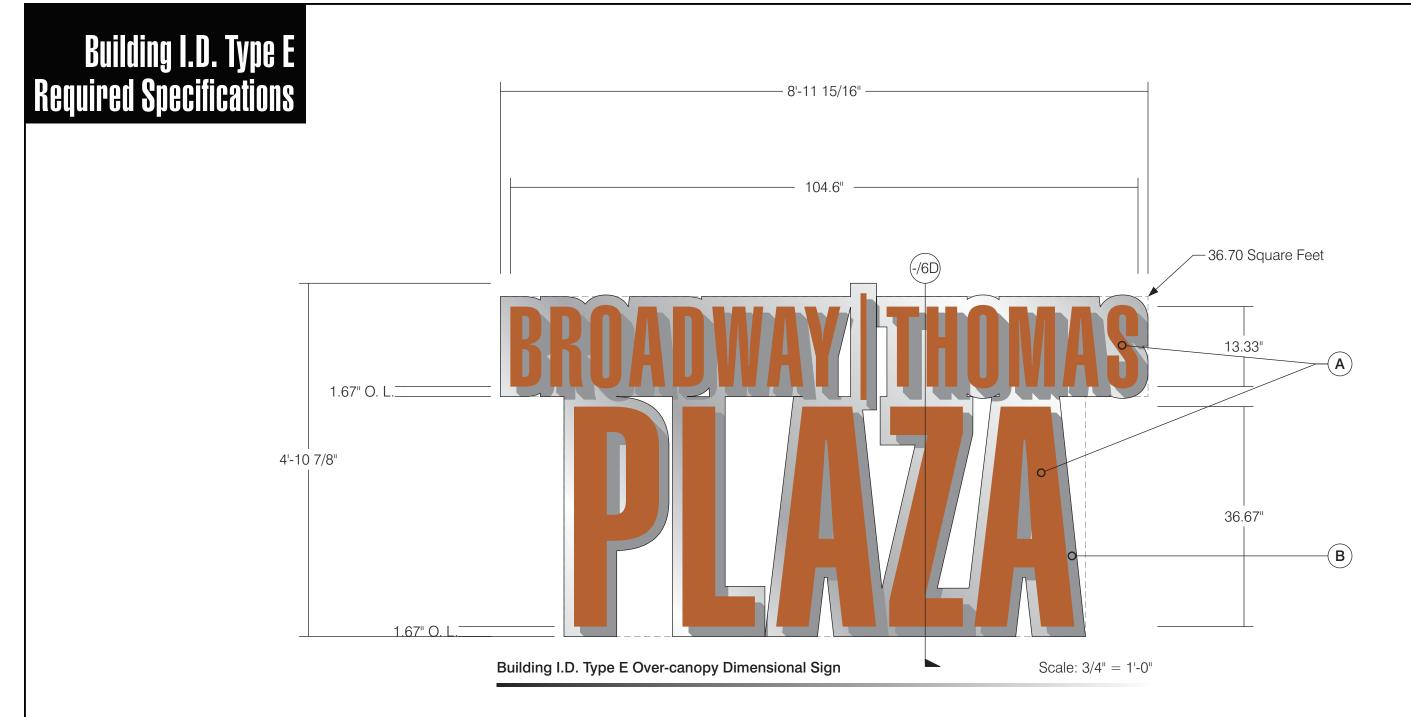
ANGLED LINE PERIMETER ENCLOSING ALL SIGN ELEMENTS.

Location: CENTERED OVER THE BUILDING MAIN ENTRANCE (SEE PAGE 6C).



2456 N. Glassell St. | This is an original, previously unpublished drawing created | Pr by Landmark Signs, Inc., in conjunction with a project in planning for a specific client. As such, it is protected by Copyright Law Orange, CA 92865 from the date of origin on this page. It is not to be copied, Lic. No. 507915 reproduced or exhibited by any method or through any medium to anyone outside of the client's organization in whole or in part 714.637.9900 without the express written authorization of Landmark Signs, Inc. Violators of these conditions may be prosecuted by Landmark Signs, landmarksignsinc.com Inc. and held liable for any damages that result from those actions.

Project	Broadway / Thomas Plaza R1	
Address	3303-3327 N. Broadway St. R2	
City, State, Zip	Los Angeles, CA R3	
Design	16.045 R4	
Date	12.16.2016 R5	
Scale	Noted R6	
Page	1 of 1 R7	



Color & Material Schedule

- A. 30mm Letter Block Acrylic with inserted white LED's, 3M #3630-109 Light Rust Brown translucent applied vinyl & edges painted with opaque Matthews Acrylic Polyurethane to match the face color.
- B. 1" thick water jet cut FCO brushed aluminum logo / letter backs.



2456 N. Glassell St. | This is an original, previously unpublished drawing created by Landmark Signs, Inc., in conjunction with a project in planning Suite A for a specific client. As such, it is protected by Copyright Law Orange, CA 92865 from the date of origin on this page. It is not to be copied, Lic. No. 507915 reproduced or exhibited by any method or through any medium to anyone outside of the client's organization in whole or in part 714.637.9900 without the express written authorization of Landmark Signs, Inc. Violators of these conditions may be prosecuted by Landmark Signs, landmarksignsinc.com Inc. and held liable for any damages that result from those actions.

Project	Broadway / Thomas Plaza R1	
Address	3303-3327 N. Broadway St. R2	
City, State, Zip	Los Angeles, CA R3	
Design	16.045 R4	
Date	12.16.2016 R5	
Scale	Noted R6	
Page	1 of 1 R7_	

Building I.D. Type E Location



Building Main Entrance Elevation

Scale: 3/16" = 1'-0"



Landmark Signs

I N C O R P O R A T E D

When Quality Matters.

2456 N. Glassell St. Suite A Orange, CA 92865 Lic. No. 507915 T14.637.9900 landmarksignsinc.com

This is an original, previously unpublished drawing created by Landmark Signs, Inc., in conjunction with a project in planning for a specific client. As such, it is protected by Copyright Law from the date of origin on this page. It is not to be copied, reproduced or exhibited by any method or through any medium to anyone outside of the client's organization in whole or in part without the express written authorization of Landmark Signs, Inc. Violators of these conditions may be prosecuted by Landmark Signs, Inc. and held liable for any damages that result from those actions.

Project	Broadway / Thomas Plaza R1	
Address	3303-3327 N. Broadway St. R2	
City, State, Zip	Los Angeles, CA R3	
Design	16.045 R4	
Date	12.16.2016 R5	
Scale	Noted R6	
Page	1 of 1 R7	

Building I.D. Type E

Notes:

- 1. All structural members to be primed and painted with automotive quality finishes, with the final finish color to be Satin Black.
- 2. Structural components are subject to Sign Contractor supplied Licensed Structural Engineering.
- 3. Primary electrical wiring from source is to be supplied by tenant and / or property owner.

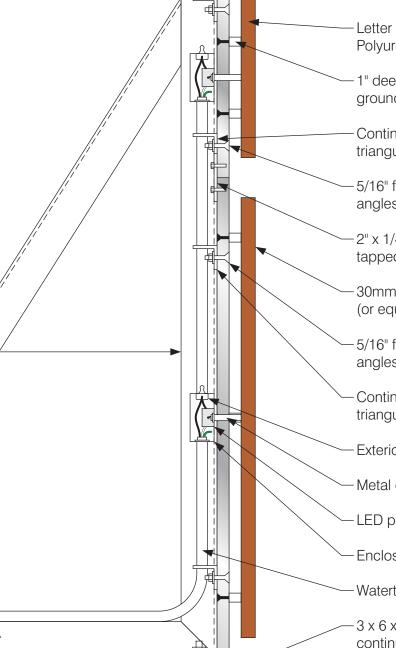
3 x 3 x 1/4" welded triangularaluminum bracket @ 39" O. C.

2 x 6 x 3/16" aluminum canopymembers @ 4'-6" O. C.

1/2" x 2" stainless steel through bolt @ ea. bracket (39" O. C. horiz.)-

> Continuous 3 x 3 x 1/4"aluminum angle

1/2" x 8" stainless steel through bolt @ea. canopy member (4'-6" O. C.)



1" thick brushed aluminum FCO background.

Letter edge painted with opaque Matthews Acrylic Polyurethane enamel to match letter face.

1" deep acrylic block adhered to letter back, fastened to FCO background with flush #10 stainless screws, minimum 4 each letter.

Continuous 2 x 2 x 1/4" horizontal aluminum angle, welded to triangular brackets @ top & bottom of upper letters..

5/16" flush stainless steel bolts through horizontal 2 x 2 angles behind letter strokes @ minimum of 18" O. C.

2" x 1/4" aluminum plates with 1/4" stainless steel through bolts tapped into FCO backgrounds to join seams as needed.

30mm Letter Block Acrylic with inserted LED's and 3M (or equivalent) translucent applied vinyl on the face.

5/16" flush stainless steel bolts through horizontal 2 x 2 angles behind letter strokes @ minimum of 18" O. C.

Continuous 2 x 2 x 1/4" horizontal aluminum angle, welded to triangular brackets @ top & bottom of lower letters.

Exterior rated disconnect switch.

Metal conduit from letter back to power supply enclosure.

LED power supply.

Enclosed aluminum raceway.

Watertight electrical conduit with primary wiring from source.

 $-3 \times 6 \times 1/4$ " aluminum canopy continuous front member.

1/2" x 8" stainless steel through bolt @ 4'-6" O. C.)

Building I.D. Type E Section

Scale: $1 \frac{1}{2}$ " = 1'-0"



Landmark Signs

INCORPORATED

When Quality Matters.

2456 N. Glassell St. | This is an original, previously unpublished drawing created | Pr by Landmark Signs, Inc., in conjunction with a project in planning for a specific client. As such, it is protected by Copyright Law Orange, CA 92865 from the date of origin on this page. It is not to be copied, Lic. No. 507915 reproduced or exhibited by any method or through any medium to anyone outside of the client's organization in whole or in part | D 714.637.9900 without the express written authorization of Landmark Signs, Inc. Violators of these conditions may be prosecuted by Landmark Signs, landmarksignsinc.com Inc. and held liable for any damages that result from those actions.

Project	Broadway / Thomas Plaza R1	
Address	3303-3327 N. Broadway St. R2	
City, State, Zip	Los Angeles, CA R3	
Design	16.045 R4	
Date	12.16.2016 R5	
Scale	Noted R6	
Page	1 of 1 R7	
<u> </u>		

Parking Entrance Signs Type F Requirements

Permitted Sign Type: INDIVIDUAL LETTER BLOCK ACRYLIC DIRECT & HALO

ILLUMINATED LETTERS (SEE PAGES 7B & 7E).

Quantity Allowed: TWO, ONE AT EACH GARAGE ENTRANCE (SEE PAGES 7C & 7D).

> Height: 22 1/2".

Length: 14'-7 3/4".

> Area: 27.46 SQUARE FEET, DETERMINED BY A CONTINUOUS RIGHT

ANGLED LINE PERIMETER ENCLOSING ALL SIGN ELEMENTS.

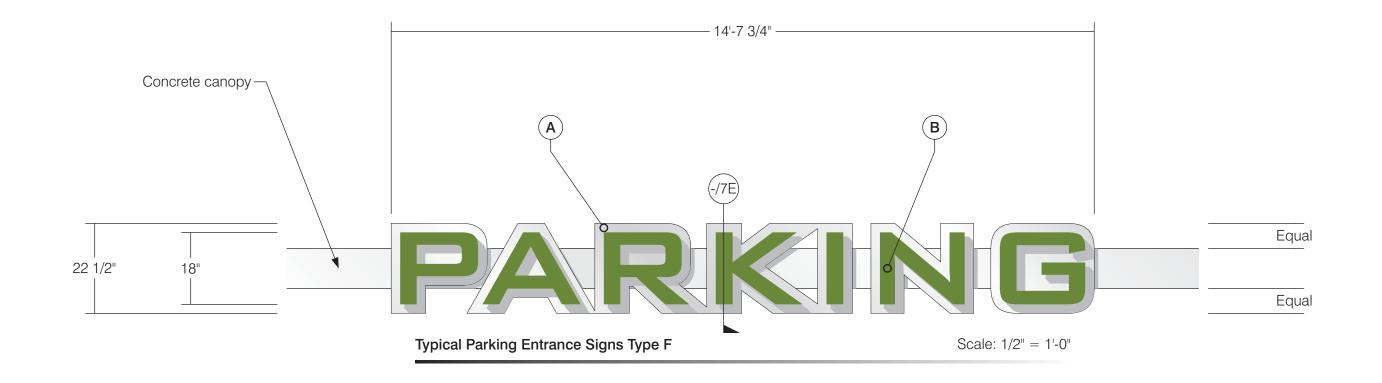
Location: CENTERED OVER THE GARAGE ENTRANCES (SEE PAGES 7C & 7D).



2456 N. Glassell St. | This is an original, previously unpublished drawing created | Pr by Landmark Signs, Inc., in conjunction with a project in planning Suite A for a specific client. As such, it is protected by Copyright Law Orange, CA 92865 from the date of origin on this page. It is not to be copied, Lic. No. 507915 reproduced or exhibited by any method or through any medium to anyone outside of the client's organization in whole or in part 714.637.9900 without the express written authorization of Landmark Signs, Inc. Violators of these conditions may be prosecuted by Landmark Signs, landmarksignsinc.com Inc. and held liable for any damages that result from those actions.

Project	Broadway / Thomas Plaza R1	
Address	3303-3327 N. Broadway St. R2	
City, State, Zip	Los Angeles, CA R3	
Design	16.045 R4	
Date	12.16.2016 R5	
Scale	Noted R6	
Page	1 of 1 R7	

Parking Entrance Signs Type F Specifications



Color & Material Schedule

- A. 1/2" thick water jet cut FCO brushed aluminum logo / letter backs.
- B. 30mm Letter Block Acrylic with inserted white LED's, Arlon 2500-112 Olive Green translucent applied vinyl & edges painted with opaque Matthews Acrylic Polyurethane to match the face color.

Note: Rear clips, raceways & background rear surfaces to be painted with Satin White Matthews Acrylic Polyurethane enamel (see Page7 E).



2456 N. Glassell St. | This is an original, previously unpublished drawing created | Pr Suite A by Landmark Signs, Inc., in conjunction with a project in planning for a specific client. As such, it is protected by Copyright Law Orange, CA 92865 from the date of origin on this page. It is not to be copied, Lic. No. 507915 reproduced or exhibited by any method or through any medium De to anyone outside of the client's organization in whole or in part | D 714.637.9900 without the express written authorization of Landmark Signs, Inc. Violators of these conditions may be prosecuted by Landmark Signs, landmarksignsinc.com Inc. and held liable for any damages that result from those actions.

Project	Broadway / Thomas Plaza R1	
Address	3303-3327 N. Broadway St. R2	
City, State, Zip	Los Angeles, CA R3	
Design	16.045 R4	
Date	12.16.2016 R5	
Scale	Noted R6_	
Page	1 of 1 R7	
-		

Parking Entrance Signs
Type F Location F1

Equal:

Equal



Building West Elevation

Scale: 1/8" = 1'-0"



2456 N. Glassell St.
Suite A
Orange, CA 92865
Lic. No. 507915
714.637.9900
landmarksignsinc.com

This is an original, previously unpublished drawing created by Landmark Signs, Inc., in conjunction with a project in planning for a specific client. As such, it is protected by Copyright Law from the date of origin on this page. It is not to be copied, reproduced or exhibited by any method or through any medium to anyone outside of the client's organization in whole or in part without the express written authorization of Landmark Signs, Inc. Violators of these conditions may be prosecuted by Landmark Signs, Inc. and held liable for any damages that result from those actions.

roject	Broadway / Thomas Plaza R1	
ddress	3303-3327 N. Broadway St. R2	
ity, State, Zip	Los Angeles, CA R3	
esign	16.045 R4	
ate	12.16.2016 R5 _	
cale	Noted R6	
age	1 of 1 R7	

Parking Entrance Signs Type F Location F2



Building Front Elevation

Scale: 1/8" = 1'-0"



Landmark Signs

INCORPORATED

When Quality Matters.

2456 N. Glassell St.

Suite A

Orange, CA 92865

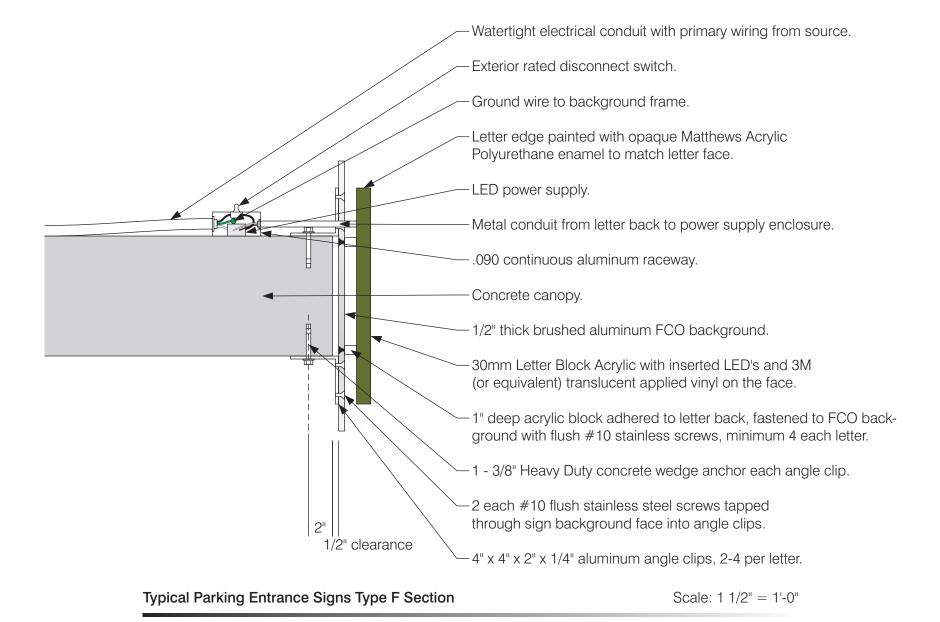
Lic. No. 507915

This is an original, previously unpublished drawing created by Landmark Signs, Inc., in conjunction with a project in planning for a specific client. As such, it is protected by Copyright Law from the date of origin on this page. It is not to be copied, reproduced or exhibited by any method or through any medium to anyone outside of the client's organization in whole or in part to anyone outside of the client's organization in whole or in part without the express written authorization of Landmark Signs, Inc. Violators of these conditions may be prosecuted by Landmark Signs, landmarksignsinc.com Inc. and held liable for any damages that result from those actions.

Project	Broadway / Thomas Plaza R1	
Address	3303-3327 N. Broadway St. R2	
City, State, Zip	Los Angeles, CA R3	
Design	16.045 R4	
Date	12.16.2016 R5	
Scale	Noted R6	
Page	1 of 1 R7	
-		

Equal

Parking Entrance Signs Type F Details



Notes:

- 1. All structural members to be primed and painted with automotive quality finishes, with the final finish color to be Satin White.
- 2. Structural components are subject to Sign Contractor supplied Licensed Structural Engineering.
- 3. Primary electrical wiring from source is to be supplied by tenant and / or property owner.



When Quality Matters.

2456 N. Glassell St. | This is an original, previously unpublished drawing created | Pr by Landmark Signs, Inc., in conjunction with a project in planning Suite A for a specific client. As such, it is protected by Copyright Law Orange, CA 92865 from the date of origin on this page. It is not to be copied, Lic. No. 507915 reproduced or exhibited by any method or through any medium to anyone outside of the client's organization in whole or in part 714.637.9900 without the express written authorization of Landmark Signs, Inc. Violators of these conditions may be prosecuted by Landmark Signs, landmarksignsinc.com Inc. and held liable for any damages that result from those actions.

Project	Broadway / Thomas Plaza R1	
Address	3303-3327 N. Broadway St. R2	
City, State, Zip	Los Angeles, CA R3	
Design	16.045 R4	
Date	12.16.2016 R5	
Scale	Noted R6	
Page	1 of 1 R7	

Pylon Signs Type G **General Requirements**

Permitted Sign Type: SINGLE POLE STRUCTURE PYLON SIGN WITH DIMENSIONAL LED

BUILDING IDENTIFICATION, INTERNAL LED ILLUMINATED TENANT

PANELS & DIMENSIONAL FCO ADDRESS NUMERALS (SEE PAGE 8B).

Quantity Allowed: TWO.

Maximum Height: 21'-3".

Maximum Width: 11'-0"

Allowable Area: 38.25 SQUARE FEET OF BUILDING IDENTIFICATION & 108 SQUARE

FEET OF TENANT IDENTIFICATION EACH PYLON SIGN.

Location: WHERE INDICATED ON PROJECT SITE PLAN, PAGE 8A.

Permitted Tenant Copy: UP TO 4 OFFICE TENANTS & 6 RETAIL TENANTS MAY BE DISPLAYED ACCORD-INGLY AS THE PROPERTY OWNER DETERMINES, ALL TO BE IN A SWISS NORMAL

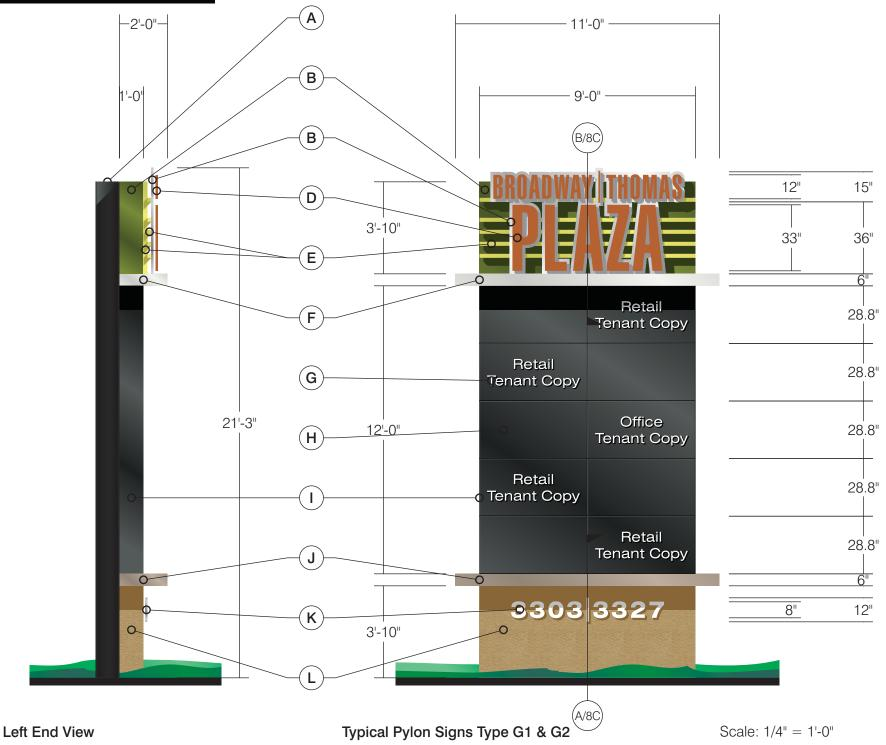
EXTENDED FONT. & FABRICATED AS SHOWN ON PAGE 8B, ITEM G.



2456 N. Glassell St. | This is an original, previously unpublished drawing created | Pr by Landmark Signs, Inc., in conjunction with a project in planning A Suite A for a specific client. As such, it is protected by Copyright Law Orange, CA 92865 from the date of origin on this page. It is not to be copied, Lic. No. 507915 reproduced or exhibited by any method or through any medium to anyone outside of the client's organization in whole or in part 714.637.9900 without the express written authorization of Landmark Signs, Inc. Violators of these conditions may be prosecuted by Landmark Signs, landmarksignsinc.com Inc. and held liable for any damages that result from those actions.

Project	Broadway / Thomas Plaza R1	
Address	3303-3327 N. Broadway St. R2	
City, State, Zip	Los Angeles, CA R3	
Design	16.045 R4	
Date	12.16.2016 R5	
Scale	Noted R6	
Page	1 of 1 R7	

Pylon Signs Type G **Required Specifications**



Color & Material Schedule

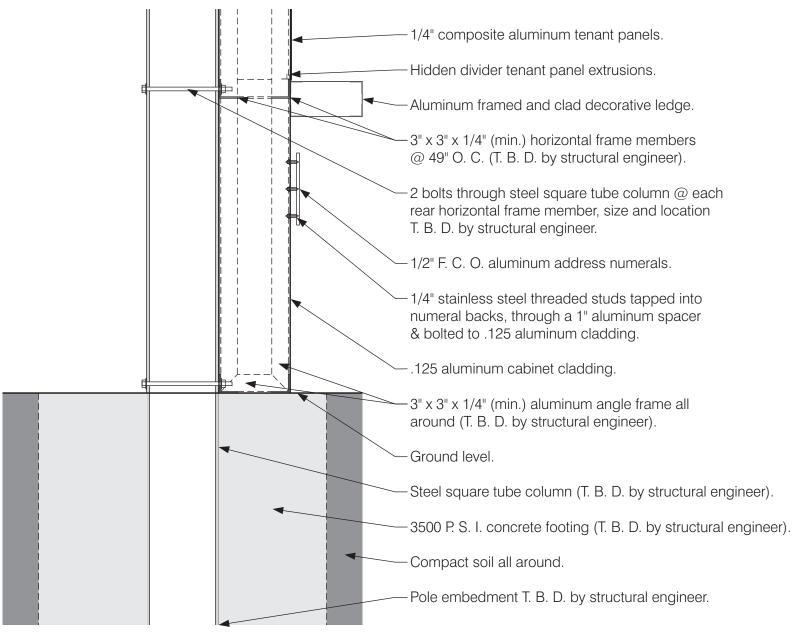
- **A.** Steel square tube vertical pole structure, finished with Matthews acrylic polyurethane satin enamel to match Behr #770F-6 Evening Hush.
- **B.** Cabinet top with 2 x 2 x 1/4 (minimum) internal aluminum frame & .125 aluminum cladding finished with Matthews acrylic polyurethane satin enamel to match Behr #410D-6 Moss Landing.
- C. 1/2" thick water jet cut FCO brushed aluminum logo / letter backs.
- D. 30mm Letter Block Acrylic with inserted white LED's, 3M #3630-109 Light Rust Brown translucent applied vinyl & edges painted with opaque Matthews Acrylic Polyurethane to match the face color.
- E. 2 x 2 x .125 aluminum square tube frame with ends capped & finished with Matthews acrylic polyurethane satin enamel to match Behr #400B-4
- F. Ledge with 1 1/2 x 1 1/2 x .125 (minimum) internal aluminum frame & .125 aluminum cladding finished with Matthews acrylic polyurethane satin enamel to match Northclad Bone White.
- **G.** 3/4" pushed-through polished clear acrylic letters with 3M #3630-20 White translucent applied vinyl.
- H. 1/4" aluminum tenant panels utilizing a hidden retainer system, finished with Matthews acrylic polyurethane satin enamel to match Behr #770F-6 Evening Hush.
- I. Internally lighted sign cabinet with 2 x 2 x 1/4 (minimum) internal aluminum frame, .125 aluminum cladding finished with Matthews acrylic polyurethane satin enamel to match Behr #770F-6 Evening Hush & interior illumination with GE LineFit Light LED System.
- J. Ledge with 1 1/2 x 1 1/2 x .125 (minimum) internal aluminum frame & .125 aluminum cladding finished with Matthews acrylic polyurethane satin enamel to match Northclad Sierra Tan.
- K. 1/2" FCO aluminum address numerals with a White backed enamel finish. mounted with 1/4" stainless steel studs through 1" aluminum spacers & secured with nuts & washers behind base surface cladding.
- **L.** Base with 2 x 2 x 1/4 (minimum) internal aluminum frame & .125 aluminum cladding light texture coated & finished with Matthews acrylic polyurethane satin enamel to match Omega Stucco ColorTek #418 Egyptian Sand.



2456 N. Glassell St. | This is an original, previously unpublished drawing created | Programme | Progr by Landmark Signs, Inc., in conjunction with a project in planning for a specific client. As such, it is protected by Copyright Law Orange, CA 92865 from the date of origin on this page. It is not to be copied, Lic. No. 507915 reproduced or exhibited by any method or through any medium to anyone outside of the client's organization in whole or in part 714.637.9900 without the express written authorization of Landmark Signs, Inc. Violators of these conditions may be prosecuted by Landmark Signs, landmarksignsinc.com Inc. and held liable for any damages that result from those actions.

Project	Broadway / Thomas Plaza R1	
Address	3303-3327 N. Broadway St. R2	
City, State, Zip	Los Angeles, CA R3	
Design	16.045 R4	
Date	12.16.2016 R5	
Scale	Noted R6_	
Page	1 of 1 R7	

Pylon Signs Type G Sign Sections / Details



1/2" steel plate cap welded to column top. .125 aluminum cabinet cladding. -3" x 3" x 1/4" (min.) aluminum angle frame all around (T. B. D. by structural engineer). -2 - 2" x .125" aluminum square tube vertical decorative grid pieces @ 66" O. C. -5 - 2" x .125" aluminum square tube horizontal decorative grid pieces. See Letter Section / Detail, page 8D #14 self-drilling screws or rivets. Steel square tube column (T. B. D. by structural engineer). Aluminum framed and clad decorative ledge. -3" x 3" x 1/4" (min.) horizontal frame members @ 49" O. C. (T. B. D. by structural engineer). Hidden divider tenant panel extrusions. -2 bolts through steel square tube column @ each rear horizontal frame member, size and location T. B. D. by structural engineer.

Pylon Section A Scale: 3/4" = 1'-0"



2456 N. Glassell St. | This is an original, previously unpublished drawing created by Landmark Signs, Inc., in conjunction with a project in planning for a specific client. As such, it is protected by Copyright Law Orange, CA 92865 from the date of origin on this page. It is not to be copied, Lic. No. 507915 reproduced or exhibited by any method or through any medium to anyone outside of the client's organization in whole or in part 714.637.9900 without the express written authorization of Landmark Signs, Inc. Violators of these conditions may be prosecuted by Landmark Signs, landmarksignsinc.com Inc. and held liable for any damages that result from those actions.

Pylon Section B

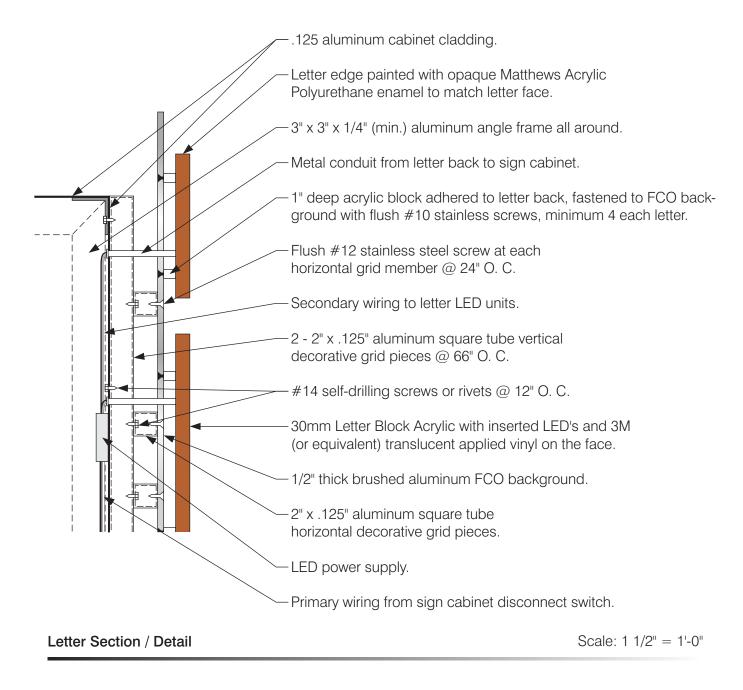
Project	Broadway / Thomas Plaza R1	
Address	3303-3327 N. Broadway St. R2	
City, State, Zip	Los Angeles, CA R3	
Design	16.045 R4	
Date	12.16.2016 R5	
Scale	Noted R6	
Page	1 of 1 R7	

1/4" composite aluminum tenant panels.



Scale: 3/4" = 1'-0"

Pylon Signs Type G Letter Section / Detail





2456 N. Glassell St. | This is an original, previously unpublished drawing created | Programme | Progr by Landmark Signs, Inc., in conjunction with a project in planning Suite A for a specific client. As such, it is protected by Copyright Law Orange, CA 92865 from the date of origin on this page. It is not to be copied, Lic. No. 507915 reproduced or exhibited by any method or through any medium to anyone outside of the client's organization in whole or in part 714.637.9900 without the express written authorization of Landmark Signs, Inc. Violators of these conditions may be prosecuted by Landmark Signs, landmarksignsinc.com Inc. and held liable for any damages that result from those actions.

Project	Broadway / Thomas Plaza R1	
Address	3303-3327 N. Broadway St. R2	
City, State, Zip	Los Angeles, CA R3	
Design	16.045 R4	
Date	12.16.2016 R5	
Scale	Noted R6_	
Page	1 of 1 R7	
rage	1 01 1 K/	

Retail Tenant Window Graphics Requirements

Permitted Sign Type: POSTER, PRINTED GRAPHIC, VINYL, EXPOSED NEON, INTERNALLY ILLUMINATED OR COMBINATIONS OF EACH.

Quantity Allowed: ONE PER WINDOW PANE BELOW THE CANOPY.

> Location: INSIDE THE GLASS, WITH MINIMUM MARGINS AS SHOWN ON PAGE 9B. NO GRAPHIC IS ALLOWED ON THE DOORS.

Allowable Area: 10% OF WINDOW SURFACE BELOW THE CANOPY.



2456 N. Glassell St. | This is an original, previously unpublished drawing created | P by Landmark Signs, Inc., in conjunction with a project in planning Suite A for a specific client. As such, it is protected by Copyright Law Orange, CA 92865 from the date of origin on this page. It is not to be copied, Lic. No. 507915 reproduced or exhibited by any method or through any medium to anyone outside of the client's organization in whole or in part 714.637.9900 without the express written authorization of Landmark Signs, Inc. Violators of these conditions may be prosecuted by Landmark Signs, landmarksignsinc.com Inc. and held liable for any damages that result from those actions.

Project	Broadway / Thomas Plaza R1	
Address	3303-3327 N. Broadway St. R2	
City, State, Zip	Los Angeles, CA R3	
Design	16.045 R4	
Date	12.16.2016 R5	
Scale	Noted R6	
Page	1 of 1 R7	
- J		

Retail Tenant Window Graphics Locations



Typical Retail Tenant Elevation

Scale: 1/4'' = 1'-0''



2456 N. Glassell St.
Suite A
Orange, CA 92865
Lic. No. 507915
714.637.9900

This is an original, previously unpublished drawing created by Landmark Signs, Inc., in conjunction with a project in planning for a specific client. As such, it is protected by Copyright Law from the date of origin on this page. It is not to be copied, reproduced or exhibited by any method or through any medium to anyone outside of the client's organization in whole or in part without the express written authorization of Landmark Signs, Inc. Violators of these conditions may be prosecuted by Landmark Signs. Violators of these conditions may be prosecuted by Landmark Signs, landmarksignsinc.com | Violators of triese conditions may be prosecuted by Editional Plant Inc. and held liable for any damages that result from those actions.

Project	Broadway / Thomas Plaza R1	
Address	3303-3327 N. Broadway St. R2	
City, State, Zip	Los Angeles, CA R3	
Design	16.04 <u>5</u> R4	
Date	12.16.2016 R5	
Scale	Noted R6	
Page	1 of 1 R7	
-	· · · · · · · · · · · · · · · · · · ·	

Retail Tenant Address & Business Hours

Address Numerals:

6" HIGH FIRST SURFACE APPLIED 3M #7725-120 SATIN ALUMINUM HIGH PERFORMANCE VINYL IN THE SWISS 721 BOLD EXTENDED FONT WITH 125% CHARACTER SPACING.

Business Hours:


2" HIGH FIRST SURFACE APPLIED 3M #7725-120 SATIN ALUMINUM HIGH PERFORMANCE VINYL IN THE SWISS 721 CONDENSED FONT WITH 150% CHARACTER SPACING, 250% WORD SPACING & 1 1/4"

LINE SPACING.

Additional Note:

NO GRAPHICS ARE TO BE APPLIED

TO THE DOORS.



Equal

Typical Retail Tenant Elevation

Scale: 1/4" = 1'-0"



2456 N. Glassell St. | This is an original, previously unpublished drawing created | Pro Suite A by Landmark Signs, Inc., in conjunction with a project in planning for a specific client. As such, it is protected by Copyright Law Orange, CA 92865 from the date of origin on this page. It is not to be copied, Lic. No. 507915 reproduced or exhibited by any method or through any medium to anyone outside of the client's organization in whole or in part | Da 714.637.9900 without the express written authorization of Landmark Signs, Inc. Violators of these conditions may be prosecuted by Landmark Signs, landmarksignsinc.com Inc. and held liable for any damages that result from those actions.

roject	Broadway / Thomas Plaza R1	
ddress	3303-3327 N. Broadway St. R2	
ity, State, Zip	Los Angeles, CA R3	
esign	16.04 <u>5</u> R4	
ate	12.16.201 <u>6</u> R5 _	
cale	Noted R6	
age	1 of 1 R7	
<u> </u>		



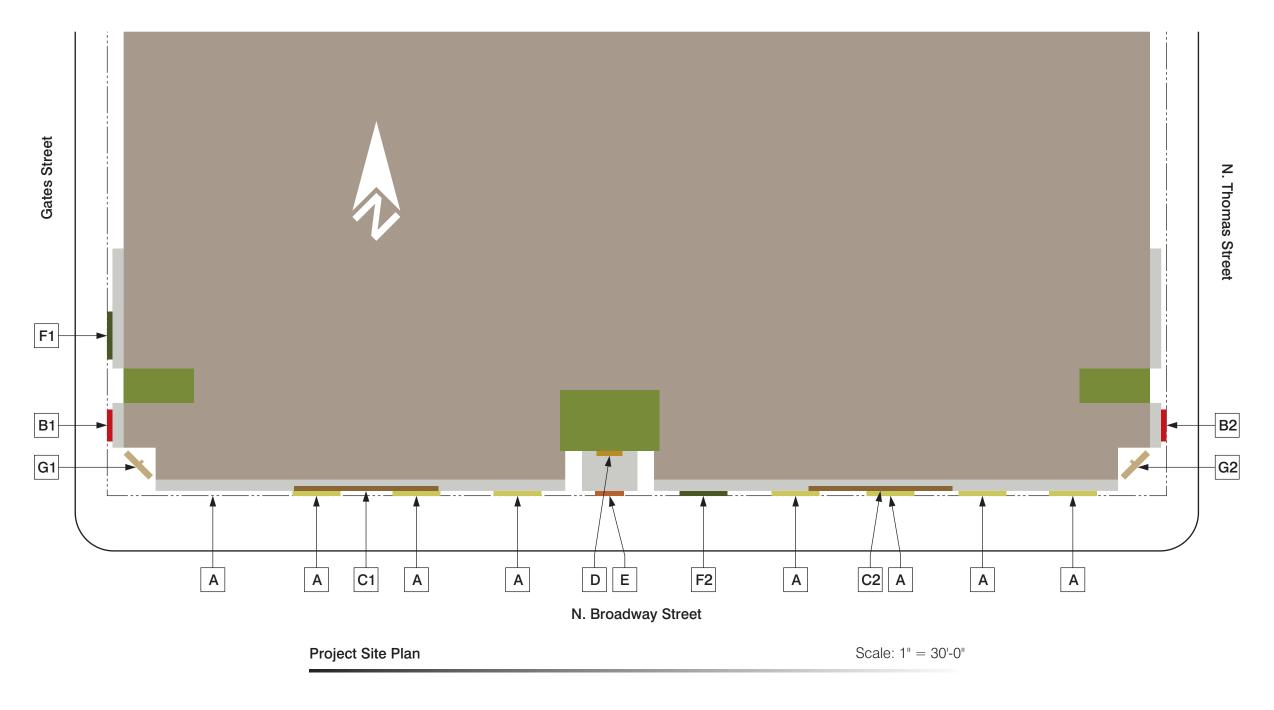
Project Site Plan Sign Locations

Sign Locations Key:

- Typical Retail Tenant Wall Sign Type A
- Typical Office Tenant Wall Sign Type B
- Typical Office Tenant Wall Sign Type C
- Office Tenant Wall Sign Type D
- Building I.D. Sign Type E
- Typical Parking Entrance Sign Type F
- Typical Pylon Sign Type G

Plan Items Key:

- Building Footprint
- Towers
- Canopies
- --- Property Line
- Curb at Street





When Quality Matters.

2456 N. Glassell St. | This is an original, previously unpublished drawing created | Pr by Landmark Signs, Inc., in conjunction with a project in planning Suite A for a specific client. As such, it is protected by Copyright Law Orange, CA 92865 from the date of origin on this page. It is not to be copied, Lic. No. 507915 reproduced or exhibited by any method or through any medium to anyone outside of the client's organization in whole or in part 714.637.9900 without the express written authorization of Landmark Signs, Inc. Violators of these conditions may be prosecuted by Landmark Signs, landmarksignsinc.com Inc. and held liable for any damages that result from those actions.

Project	Broadway / Thomas Plaza R1	
Address	3303-3327 N. Broadway St. R2	
City, State, Zip	Los Angeles, CA R3	
Design	16.045 R4	
Date	12.16.2016 R5	
Scale	Noted R6	
Page	1 of 1 R7	